Transfer Check User Guide

Welcome to SCTRAC.org





Participating Institutions

A college degree is valuable and so are your time and money. Let us help you compare transfer survey elements, review institution details and request further information from the school.



Transfer Agreements

Let us assist you in smoothly completing and then transferring your South Carolina 2-year degree to 4year institutions by carefully reviewing money and time-saving Transfer Agreements.



Transfer Courses

Let us help you assess course and credit transferability while identifying potential transfer pathways best fitting your circumstances, location and interests.



Plan Your Transfer

When it comes to planning your transfer, there is no time like the present. Plan your coursework to avoid taking classes that will not count toward your degree.

Welcome to www.SCTRAC.org.
This guide will walk you through the Transfer Check process.

Logging in to SCTRAC.org



I'm not a robot

SC TRAC

Student

Faculty & Advisors

Administrators

About SC TRAC

Contact Us



Sign Up Sign Up	
Already have a SC TRAC account? Log in	
Creating a SC TRAC account will let you do the following:	
Compile your academic course history in one place and keep it safe. Combine coursework from multiple colleges and educational providers. Compare transferability using Course Equivalency Maps. Share your academic course history with colleges that interest you. Upload reference letters, essays and other documents in a storage center the	nat you can then share.
Username: *	
Username is not case sensitive. First Name: *	
First Name:	
Last Name: *	
Email: *	
Password: *	
A Password must be least 7 characters in length. Passwords are case sensitive.	
Confirm Password: *	Be
■ I have read and agree to the Terms Of Use	Be selec

Login if you have an existing account for SCTRAC.org.

If you do not have an account, click

Register to sign up for one.

Be sure to read the Terms of Use and select the checkbox. Also prove that you are not a robot using the reCAPTCHA before submitting.

Creating a Course History



Student Faculty & Advisors

Administrators

About SC TRAC

Contact Us

Get Started Now! Student > Get Started Now!

Google" Custom Search

My Profile | Logout

Welcome

SC TRAC is designed to help make your transfer from one institution to another easier and less costly.

Transfer Planning in four Easy Steps

Step 1: If applicable, speak with an advisor at your institution.

Step Import or Update your Course History

Step 3: Find your best transfer school or check your progress toward a particluar degree program

Step 4: Share Your Information



SC TRAC is a tool to help you plan your transfer and should be used with the information and support you receive from your transfer counselor or advisor.

Ouick Links for Students

- Search for Course Equivalencies
- Search for Exam Equivalencies
- Search for Transfer Agreements
- Search for Courses
- Search for Programs
- >>> For High School Students
- Solution Street Street
 Solution Str
- Common Questions
- Participating Institutions
- Transfer Events Calendar

My Account

- My Profile
- My Course History

populate your course history. After logging in, find and click the Import or Update

To use Transfer

Check, you will

first need to

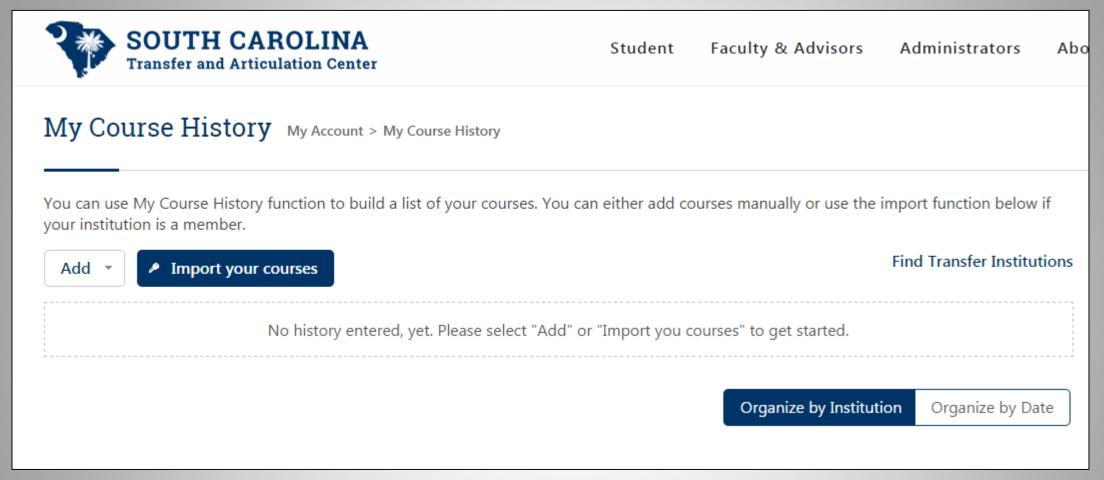
your Course

History link in the

Get Started Now!

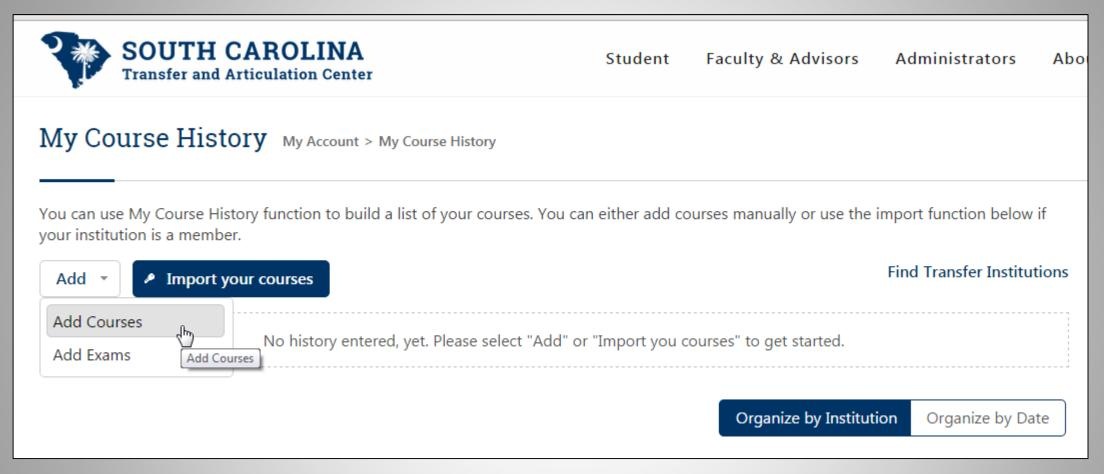
page.

Creating a Course History



There are two ways to populate your course history: you can manually enter coursework you have completed by clicking the *Add* button or you can import your course history if your current institution is listed under *Import your courses*.

Creating a Course History



When entering your course history manually, you have the options to Add Courses and to Add Exams (i.e., Advanced Placement or International Baccalaureate).

Completed Course History

You can use My Course History function to build a list of your courses. You can either add courses manually or use the import function below if your institution is a member.

Add ▼

Import your courses

Find Transfer Institutions

Greenville Technical College

	Date	Course	Credits	Grade
	2013 Spring	CHM 110 - College Chemistry I	4.00	А
	2013 Spring	BIO 105 - Principles of Biology	4.00	Α
	2013 Spring	GEO 102 - World Geography	3.00	А
	2013 Spring	SPA 105 - Conversational Spanish	3.00	В
	2013 Spring	MUS 105 - Music Appreciation	3.00	В
	2013 Fall	ACC 101 - Accounting Principles I	3.00	В
	2013 Fall	ENG 102 - English Composition II	3.00	В
	2013 Fall	MAT 110 - College Algebra	3.00	Α
	2013 Fall	ECO 210 - Macroeconomics	3.00	Α
	2013 Fall	PHI 105 - Introduction to Logic	3.00	Α
Totals:		10 Courses	32.00	
Overall To	otals:	10 Courses/Exams	32.00	ganize by Date

Once you have entered all of the courses you have taken in your course history, click Find Transfer Institutions.

Finding your best Transfer Schools

Click the top button to view a detailed plan of how your credits will transfer to a particular major at a four-year institution.

Transfer Check Transfer Check

Find your best Transfer Schools

If you are interested in seeing how your coursework would transfer to a four-year South Carolina institution, we can ask you a few questions to not your desired institution and program. Otherwise, you may use our Equivalency Maps feature to see how your courses would transfer in peral to any transfer institution in South Carolina.

I want to see a detailed plan of how my credits will transfer

We will ask you a series of questions to help guide you towards transferring into a particular major at a four-year South Carolina Institution.

I want to explore all my transfer options

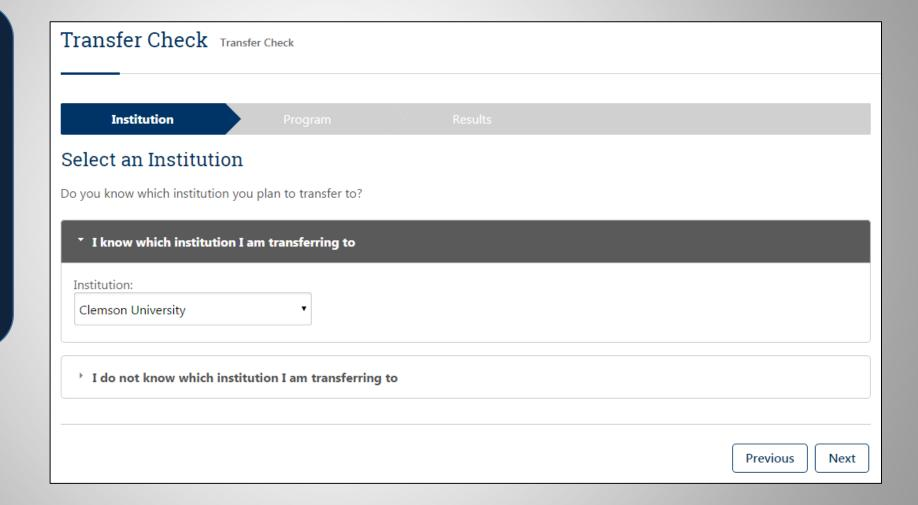
View how each of your courses may transfer into South Carolina institutions by using Equivalency Maps.

Click the bottom button to see how your courses might transfer in general to any South Carolina institution. Note: Selecting this option leads to the Equivalency Maps. Please see the guide on Equivalency Maps for more information about this feature.

Selecting a known Institution

If you know the institution to which you would like to transfer, you can select it from the dropdown box.
Otherwise, select that you do not know.
When finished, click *Next*.

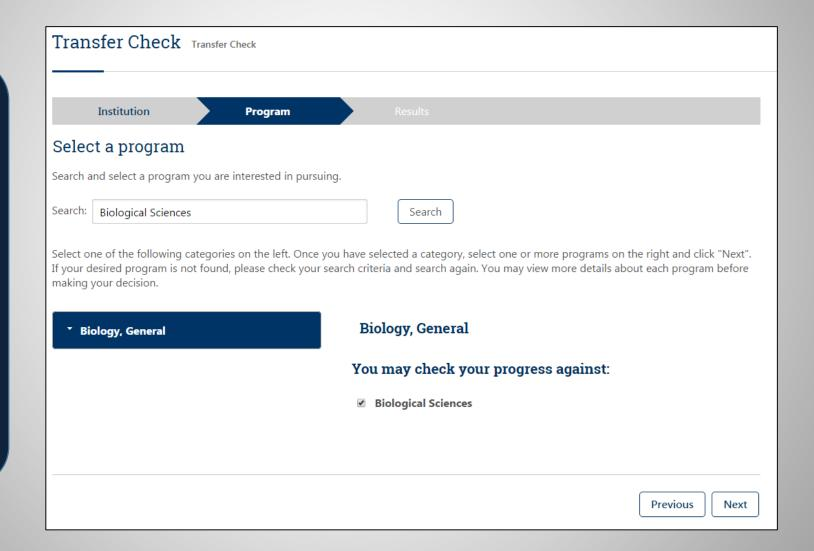
If you do not know to which institution you are transferring, go to page 21.



Selecting a Program

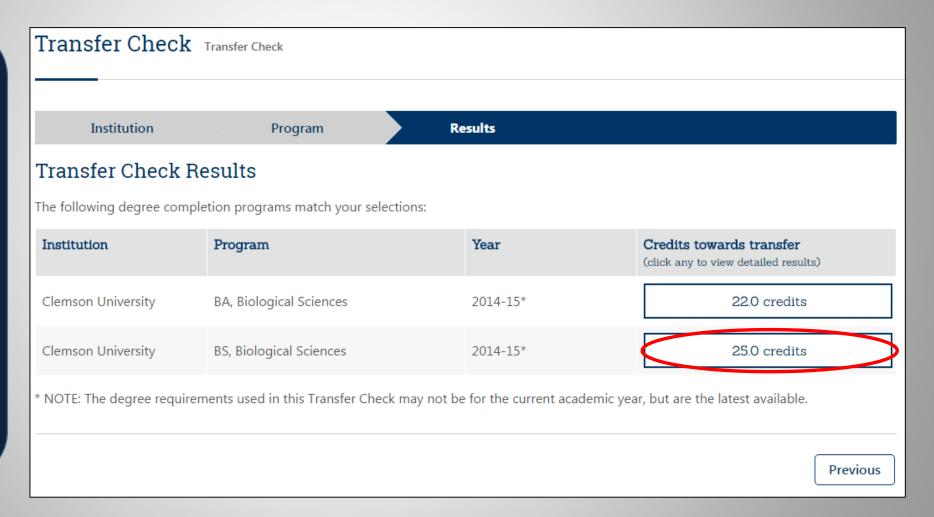
Type the program
you would like to
check your
progress against in
the Search box and
all relevant
programs will
display.

Select the program you are interested in and click *Next*.



Transfer Check Results

The results of the **Transfer Check** will be displayed for the program you selected. If the program at the institution has concentrations, you will see how your credits transfer into those specific concentrations. For a detailed view of how your courses transfer into a specific program, click on the credits link.



Disclaimer

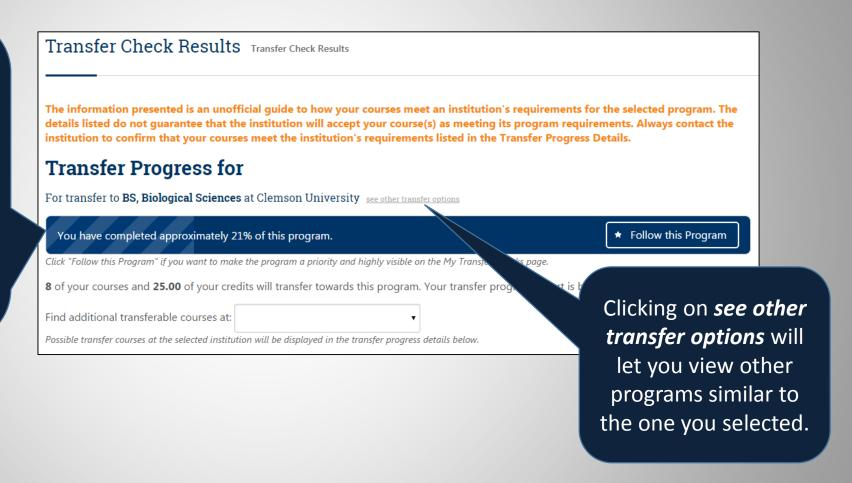
The information presented is an unofficial guide to how your courses meet an institution's requirements for the selected program. The details listed do not guarantee that the institution will accept your course(s) as meeting its program requirements. Always contact the institution to confirm that your courses meet the institution's requirements listed in the Transfer Progress Details.

Transfer Check Detailed Results

The details of the Transfer Check results will be shown. You will see what program you have selected (including concentration) and at which institution. You have the option to follow the selected program. Click *Follow this***Program** to save it to your My

Transfer Check page and have it appear in the priority section.

For more information on My Transfer Check repository of prior Transfer Check results, go to page 24.



Additional Transferable Courses

The information presented is an unofficial guide to how your courses meet an institution's requirements for the selected program. The details listed do not guarantee that the institution will accept your course(s) as meeting its program requirements. Always contact the institution to confirm that your courses meet the institution's requirements listed in the Transfer Progress Details.

Transfer Progress for

For transfer to BS, Biological Sciences at Clemson University see other transfer options

You have completed approximately 21% of this program.

Click "Follow this Program" if you want to make the program a priority and highly visible on the My Transfer Checks page.

8 of your courses and 25.00 of your credits will transfer towards this program. Your transfer progress report is below.

Find additional transferable courses at:

Alken Technical College

Find

Possible transfer courses at the selected institution will be displayed in the transfer progress details below.

To find additional courses that would fulfill the program requirements, use the **Find additional transferable courses at** feature and select the institution]you would like to take the transferrable course from.

After selecting the institution, click **Find**.



Under a course that has not yet been fulfilled, you will see a course from the selected institution that you can take to meet the program requirement. Click the **+Plan** button and the course will be added to your Course History.

Transfer Progress Details

The Transfer Progress Details displays which of your courses have met program requirements and those that have not. To expand sections of the program requirements, click the symbol. Any footnotes and courses you have taken that are not being used are also displayed.

Transfer Progress Details

Program Requirements Required Credits

Expand / Collapse all results
Minimum 121.00 cr

① General Education Requirements ⊕ 12,00 - 19,00 cr

General Electives
 ⊕
 15.00 - 20.00 cr
 15.00 cr

Footnotes

- 1 Met in the Major.
- 2 May be met with another General Education Requirement or in the Major. If a student doesn't transfer in a course that satisfies both, an additional course from the list is required.
- 3 BIOL 1030/1050 + a Biology course at the 2000-level or higher may be substituted. Consult with Clemson's Degree Progress Office for details.
- 4 BIOL 1040/1060 + a Biology course at the 2000-level or higher may be substituted. Consult with Clemson's Degree Progress Office for details.
- 5 See an advisor for a list of other approved coursework.
- Twenty-one credit hours. At least seventeen credit hours must come from BIOL or MICR courses at the 3000-level or higher, four credit hours of which must be laboratory. Up to four credit hours may come from CH 2240/2280 or courses on the department-approved list. Any combination of BIOL 4910, 4920, 4940 and 4950 may not exceed eight credit hours.
- Clemson's Degree Progress Office assigns these credits manually.
- NOTE: The degree requirements used in this Transfer Check may not be for the current academic year, but are the latest available.

Minimum Grade for all courses (unless otherwise indicated) is C

Unused Courses

The course(s) below did not match any of the requirements for this degree requirement. These courses may satisfy graduation requirements for your major at Clemson University and may be transferable:


MAT 110 (3,00 cr. A)

SPA 105 (3,00 cr. B)

Fulfilled Requirements

Requirements that you have met will be displayed with a . You can expand the requirement to see the course(s).

In this example, the Geography requirement has been met. GEO 102 taken at Greenville Technical College transfers as GEOG 1030 for the 3.00 credits required.



Partially-Fulfilled Requirements

Requirements that you have partially met will be displayed with a . You can expand the requirement to see the course(s).

In this example below, only two requirements have been fulfilled. For the General Education requirements to be fulfilled, all of the requirements listed under this section would need to be completed.

① General Education Requirements □	12.00 - 19.00 cr
FULFILL ALL OF THE FOLLOWING:	
Communication 1	0.00 cr
☐ Mathematical, Scientific and Technological Literacy ¹	0.00 cr
☐ Arts and Humanities Literature	3.00 cr
Arts and Humanities Non-Literature 🕀	3.00 cr
✓ Social Sciences ⊕	6.00 - 7.00 cr
☐ Cross-Cultural Awareness	0.00 - 3.00 cr
☐ Science and Technology in Society . □ ⊞	0.00 - 3.00 cr

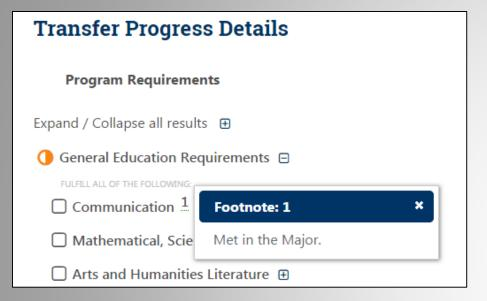
Unfulfilled Requirements

Requirements that you have not met will be displayed with a . You can expand the requirement to see what course(s) need to be taken.

In this example below, no requirements have been fulfilled. No courses have been taken that completely or partially fulfill Science and Technology in Society Requirements.

☐ Science and Technology in Society ² ☐	0.00 - 3.00 cr
FULFILL 1 OF THE FOLLOWING:	
☐ AGED 4800 - Digital Media & Learning	3.00 cr
APEC 2050 - Agric and Society	3.00 cr
APEC 4570 - Nat Res Use, Technol & Policy	3.00 cr
AVS 3150 - Animal Welfare	3.00 cr
AVS 4150 - Contemp Issues Avs	3.00 cr
☐ BIOL 2010 - Biotech & Society	3.00 cr
☐ BIOL 2030 - Human Disease and Society	3.00 cr
BIOL 2040 - Environ, Energy and Society	3.00 cr
☐ BIOL 2100 - Evolution & Creation	3.00 cr
☐ BIOL 2200 - Biol Issues Values	3.00 cr
☐ BIOL 2000 - Biology in the News	3.00 cr
BIOL 2110 - Introduction to Toxicology	3.00 cr

Footnotes



Footnotes

- 1 Met in the Major.
- 2 May be met with another General Education Requirement or in the Major. If a student doesn't transfer in a course that satisfies both, an additional course from the list is required.
- 3 BIOL 1030/1050 + a Biology course at the 2000-level or higher may be substituted. Consult with Clemson's Degree Progress Office for details.
- 4 BIOL 1040/1060 + a Biology course at the 2000-level or higher may be substituted. Consult with Clemson's Degree Progress Office for details.
- 5 See an advisor for a list of other approved coursework.
- Twenty-one credit hours. At least seventeen credit hours must come from BIOL or MICR courses at the 3000-level or higher, four credit hours of which must be laboratory. Up to four credit hours may come from CH 2240/2280 or courses on the department-approved list. Any combination of BIOL 4910, 4920, 4940 and 4950 may not exceed eight credit hours.
- * Clemson's Degree Progress Office assigns these credits manually.
- NOTE: The degree requirements used in this Transfer Check may not be for the current academic year, but are the latest available.

Minimum Grade for all courses (unless otherwise indicated) is C

In the **Transfer Progress Details**, there may be footnotes for certain program requirements. You can view the footnote details by hovering over the number and reading the footnote box that appears. You can also view all footnotes by navigating to the **Footnotes** section under Transfer Progress Details.

Unused Courses

Unused Courses

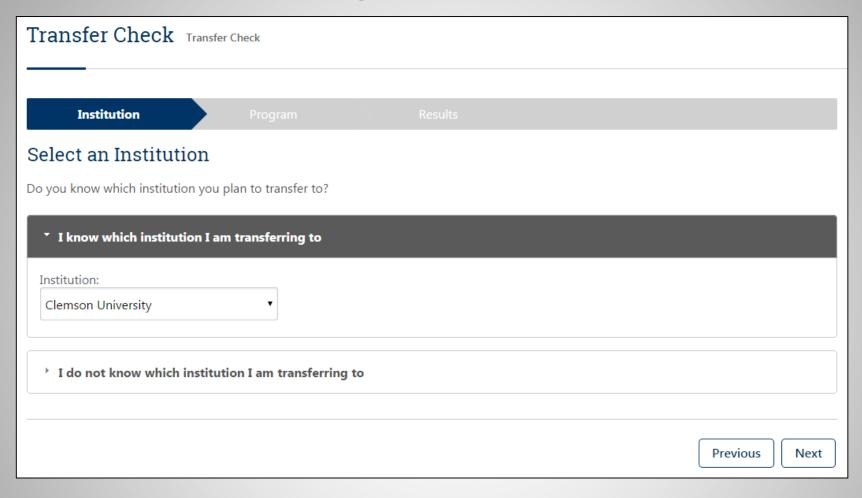
The course(s) below did not match any of the requirements for this degree requirement. These courses may satisfy graduation requirements for your major at Clemson University and may be transferable:

MAT 110 (3.00 cr, A)

SPA 105 (3.00 cr, B)

There is a possibility that not every course from your course history will meet program requirements. Under **Unused Courses**, you will see a list of any courses that do not satisfy program requirements.

Choosing an Institution



If you do not know which institution to which you will transfer, select I do not know which institution I am transferring to, then click Next.

Selecting a Program

Next, search for the program you are interested in from the Search box. If multiple programs are shown, select the appropriate category on the left. You may then select one or more institutions for which you would like to check your progress. When finished, click **Next**.

Select a program	
Search and select a program you are interested in pursuing	j.
Search: Biology	Search
	u have selected a category, select one or more programs on the right and click "Next". arch criteria and search again. You may view more details about each program before
* Biology/Biological Sciences, General	Biology/Biological Sciences, General
Secondary Education and Teaching	A general program of biology at the introductory, basic level or a program in biology or the biological sciences that is undifferentiated as to title or content. Includes instruction in general biology and programs covering a variety of biological specializations.
Marine Biology and Biological Oceanography	You may check your progress against:
• Biochemistry	Biological Sciences at: Clemson University Biology at: Coastal Carolina University Francis Marion University Lander University South Carolina State University The Citadel University of South Carolina-Aiken University of South Carolina-Beaufort University of South Carolina-Upstate Winthrop University Biology - 3+1 Medical Technology Emphasis at: Francis Marion University Select all of the above
	Previous Next

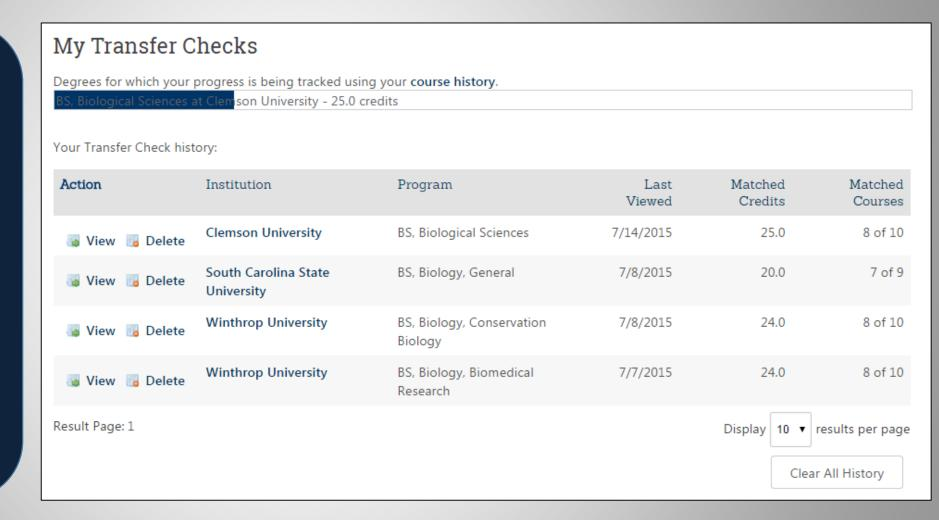
Selecting an Institution

The results of the Transfer Check will be displayed for the program you selected. If the program at the institution has concentrations, you will see how your credits would transfer into those specific concentrations. For a detailed view of how your courses transfer into a specific program, click on the credits link. Refer to page 12 of this guide for Transfer Check Details.

Institution	Program	Results			
Transfer Check Results					
The following degree completion programs match your selections:					
Institution	Program	Year	Credits towards transfer (click any to view detailed results)		
Francis Marion University	BS, Biology - 3+1 Medical Technology Emphasis	2014-15*	29.0 credits		
The Citadel	BS, Biology, Secondary Biology Brd Fild Sci	2014-15*	7.0 credits		
Clemson University	BA, Biological Sciences	2014-15*	22.0 credits		
Clemson University	BS, Biological Sciences	2014-15*	25.0 credits		
Francis Marion University	BA, Biology, General	2014-15*	26.0 credits		
Francis Marion University	BS, Biology, Environmental Science	2014-15*	20.0 credits		
Francis Marion University	BS, Biology, General	2014-15*	29.0 credits		
* NOTE: The degree requirements used in this Transfer Check may not be for the current academic year, but are the latest available.					
			Previous		

Priority Program(s)

My Transfer Checks is located under the *My Account* section. Any programs you are following will be shown in the Priority Programs Section. If courses are added to your course history, click **Refresh Progress** to update your progress for that program. Click on the program name to view Transfer Check results. Below the priority program(s) you are following, you will see a history of Transfer Checks you have performed. You can **View** or **Delete** any of these.



Need Assistance?

For assistance using this site, please contact:

AcademyOne, Inc.

Phone: 484.318.7100

Email: sctracfeedback@academyone.com